A NOTE ABOUT CHARTS

The charts that follow provide graphic depictions of some of the results of "Talking About Charities 2004" – a public-opinion poll commissioned by The Muttart Foundation and conducted by Ipsos Reid.

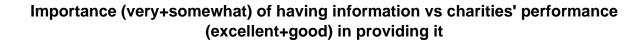
Across Canada, 3,863 telephone interviews were conducted. An overall sample of this size is considered statistically accurate within $\pm 2.2\%$, nineteen times out of twenty. The level of accuracy is less for provincial samples and for demographic breakdowns. The following table shows the number of interviews conducted in each province and the level of statistical accuracy for each province.

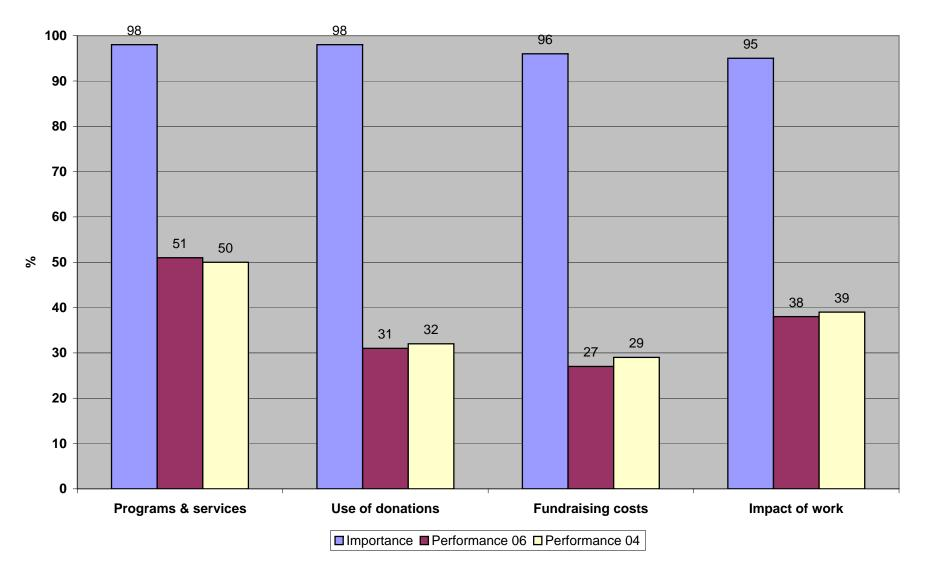
Province	Interviews conducted	Statistical accuracy (19 times out of 20)
British Columbia	500	$\pm 4.4\%$
Alberta	401	$\pm 4.9\%$
Saskatchewan	301	$\pm 5.7\%$
Manitoba	301	$\pm 5.7\%$
Ontario	751	$\pm 3.6\%$
Quebec	605	$\pm 4.0\%$
New Brunswick	300	$\pm 5.7\%$
Nova Scotia	300	$\pm 5.7\%$
Prince Edward Island	201	$\pm 6.9\%$
Newfoundland & Labrador	203	$\pm 6.9\%$
Canada	3,863	$\pm 2.2\%$

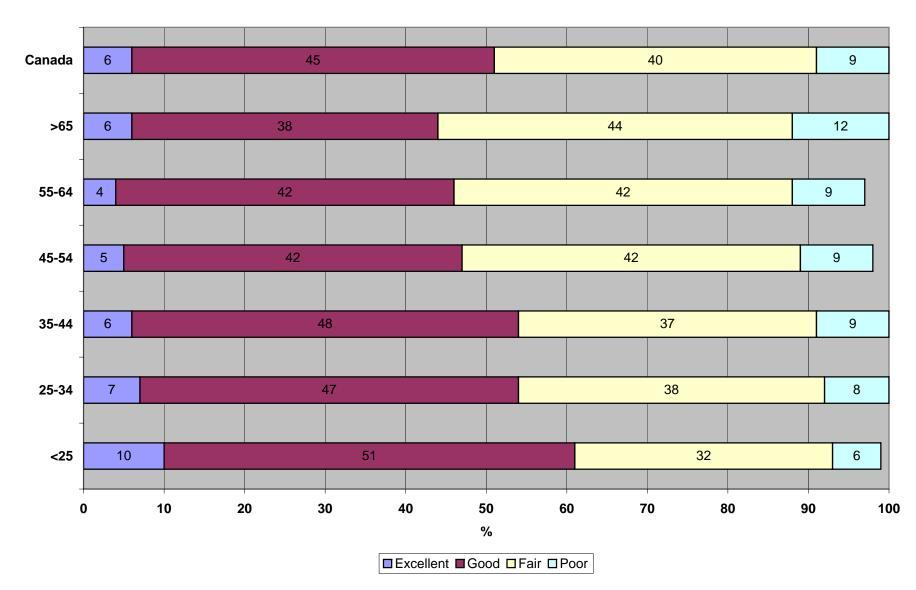
The titles on the charts do not reflect the exact wording of the question. To see those questions and to obtain detailed information about methodology or results, visit The Muttart Foundation website at www.muttart.org. Detailed cross-tabulations are also available on the website. By special arrangement, the complete dataset will be made available to researchers.

Results for questions may not add up to 100% because of rounding errors.

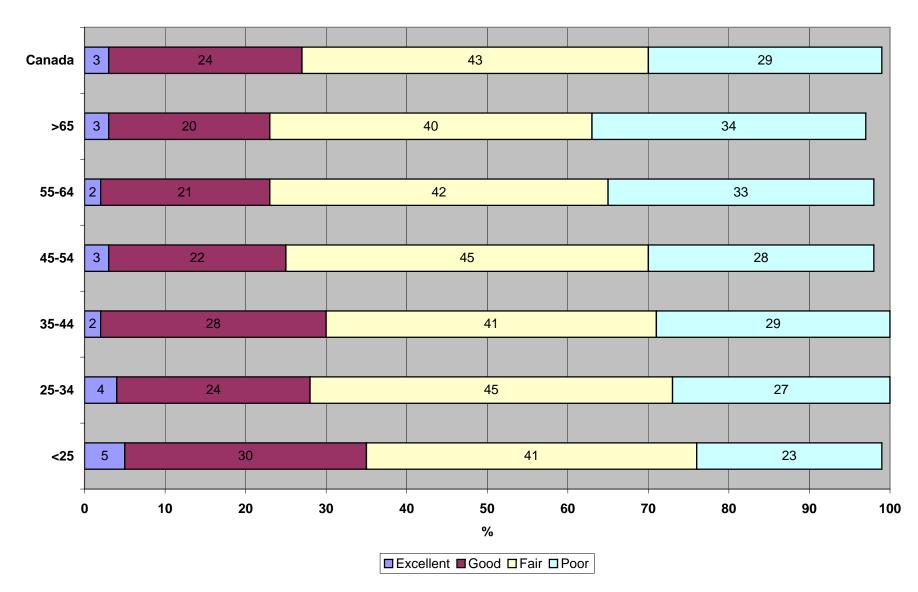
Copyright in Talking About Charities 2006 and these charts belongs to The Muttart Foundation. Permission is granted to charities and not-for-profit organizations to make full use of this material, provided credit is given and copyright is noted. Any other use requires the prior permission of the copyright holder.



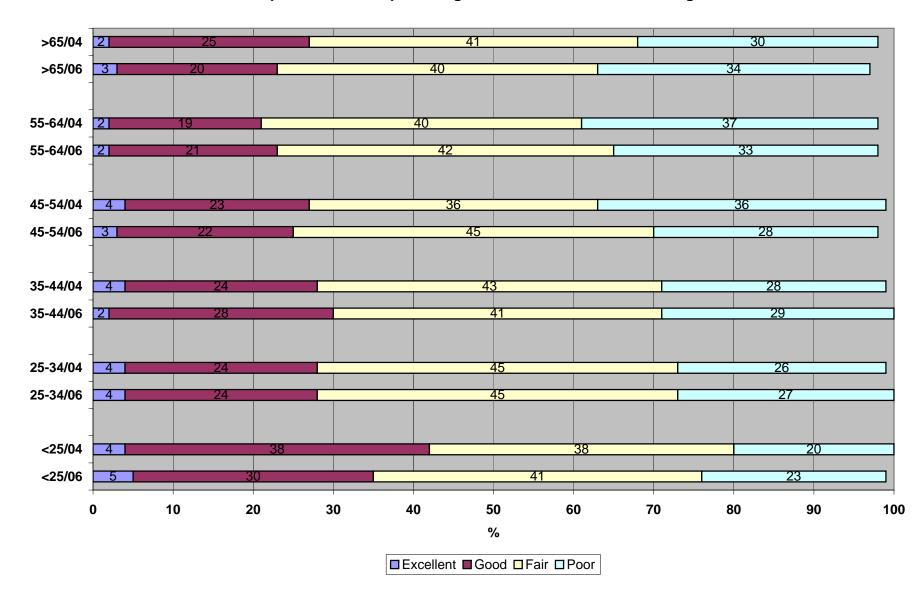




Charities' performance in providing information about programs and services

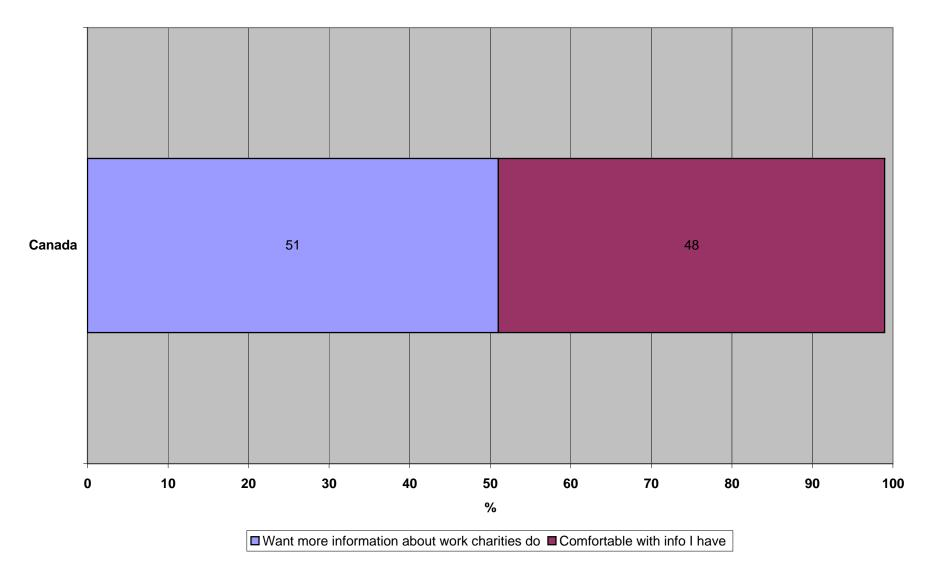


Charities' performance in providing information about fundraising costs



Charities' performance in providing information about fundraising costs

Thinking of your decisions about charitable donations, do you want more information about the work charities do, or are you comfortable with the amount of information you have



Thinking of your decisions about charitable donations, do you want more information about the work charities do, or are you comfortable with the amount of information you have

